GIVE-Mobile



If it seems like there's a smartphone app for everything these days — paying for coffee, checking in for a flight, arranging for a ride — it's because apps make life easier. Church members are looking for the same ease and convenience when it comes to giving.

With the award-winning giving app from Vanco Payment Solutions, your church can put the power of smartphone giving directly into your members' hands.

Our Give+ Mobile app is included with ACH or debit/credit card processing, and there are no additional fees or software for church staff to learn or integrate. Even better, Give+ Mobile is FREE for members to download and use.

Benefits for your church

- Boost overall giving by letting members and guests give anytime, anywhere from their smartphone
- Start using the app today with no additional set-up, monthly or service fees
- Simplify forecasting/reconciliation with consistent transaction costs on all Vanco products
- Donors can choose to increase gifts to help offset processing fees
- Integrate seamlessly with ChMS and Vanco reporting

Benefits for your members

- Quickly and easily donate using a debit/credit card or checking/savings account
- Make one-time donations or set up recurring giving to multiple funds
- Choose to create an account or donate as a guest
- Securely and conveniently manage donations using Touch ID/Fingerprint, PIN or password

Contact Vanco to learn more about how Give+ Mobile can increase financial stewardship at your church.





Search for "GivePlus Church" to quickly find and download the app today!

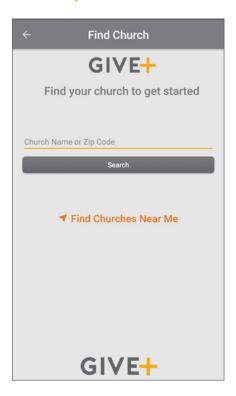




Giving to your church is as easy as 1-2-3

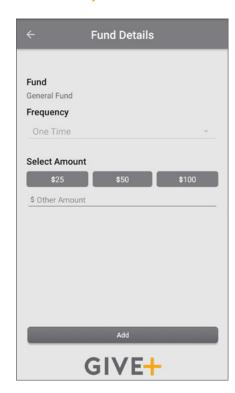
Go to the App Store or Google Play and search for "GivePlus Church" to download for FREE.

1) Search



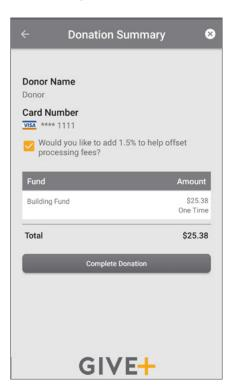
- Enter church name or tap *Find Churches*Near Me to start your search
- Select your church
- Your selected church will be displayed as your default church
- Tap Give Now

2) Select



- Choose a fund and a preset amount or enter another amount
- Select Add to add another fund or move forward to the payment information
- Scan or enter your card or bank account information

3) Submit



Review your donation summary then select Complete Donation

Tip! Create an account to manage your giving: Set up recurring gifts, update payment methods, view giving history and more.







